The GLI Fund, LLC Bloomberg: GLIFUNB KY / ISIN: KYG3958G1038 / CUSIP: G3958G 103

Monthly Performance Summary for Investors

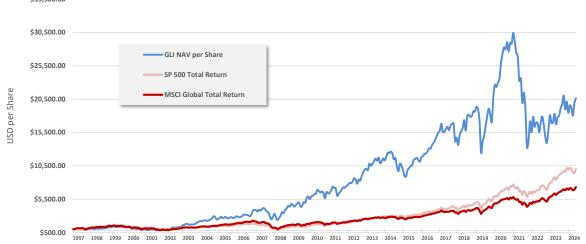
May 2025



May 31, 2025

GLI PERFORMANCE¹

NAV PER SHARE	May 31, 2025	USD 20,635.5600
Monthly net return for	May 2025	3.94%
Year to date net return	May 31, 2025	11.82%
Annualized 10 year net return since	May 31, 2015	5.25%
Annualized 20 year net return since	May 31, 2005	11.53%
Annualized net return since inception on	December 31, 1997	11.69%
Annualized downside volatility ² since inception on	December 31, 1997	18.30%
Cumulative net gains since inception on	December 31, 1997	1973.93%
\$35,500.00 GLI Fu	nd LLC Share Price since Incepti	on



MARKET PERFORMANCE

Global markets total gross return (incl. reinvested dividends) from

Asset Class	Major Indicators	May 2025	Year to Date
Global Equities	USA (S&P 500 total return)	6.29%	1.06%
	Europe (DJ Stoxx 600 total return)	5.07%	10.75%
	Japan (Nikkei 225 total return)	5.33%	-3.93%
	MSCI World Equity (total return)	5.81%	5.55%
Global Bonds	Citi World Government Bond Index USD	-0.65%	5.30%
Commodities	mmodities Goldman Sachs Commodity Spot Index		-4.54%
Currency(USD)	FINEX USD Index ³	-0.14%	-8.44%

December 31, 2024

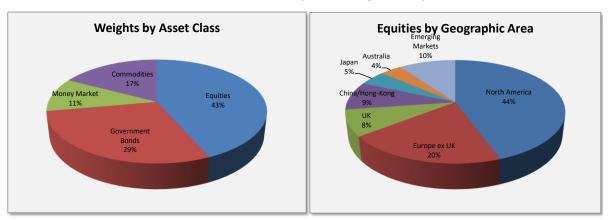
 2 Volatility is a measure of the average downside fluctuation (standard deviation) in the value of the fund

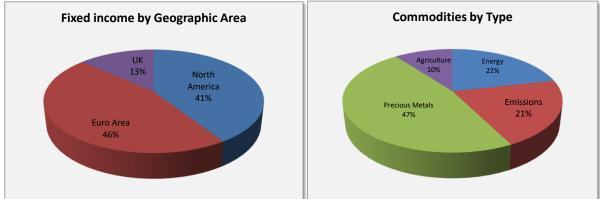
 $^{\rm 3}$ Falling USD value increases the value of the fund.

¹ Value calculated using closing prices on last trading day of the month and currency exchange rates as of 17:00 in New York as quoted by Bloomberg.

The GLI Fund, LLC Bioomberg: GLIFUNB KY / ISIN: KYG3958G1040 Monthly Performance Summary for Investors May 2025 Coburn Barrett INVESTING

LATEST ESTIMATE OF MARKET EXPOSURE (% of total portfolio)





BREAKDOWN OF RETURNS

Returns from December 31, 2024 - May 31, 2025

Equities	Bonds	Money Markets	Commodities	Currencies	Interest	Mgmt and Acctg Fees	TOTAL
8.27%	-3.27%	1.83%	0.87%	4.72%	0.32%	-0.92%	11.82%

⁴ Market Exposure is the contribution of an asset to the total risk of the portfolio. N.B., this is not the same as the percentage of the portfolio invested in that asset.