The GLI Fund, LLC

Bloomberg: GLIFUNB KY / ISIN: KYG3958G1038 / CUSIP: G3958G 103

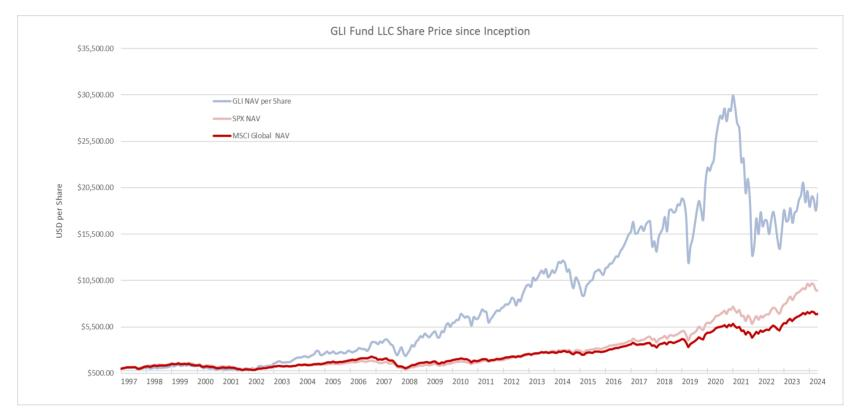
Monthly Performance Summary for Investors

April 2025



GLI PERFORMANCE¹

NAV PER SHARE	April 30, 2025	USD 19,852.9700
Monthly net return for	April 2025	10.01%
Year to date net return	April 30, 2025	7.58%
Annualized 10 year net return since	April 30, 2010	9.62%
Annualized 20 year net return since	April 30, 2000	11.44%
Annualized net return since inception on	December 31, 1997	11.58%
Annualized downside volatility ² since inception on	December 31, 1997	18.30%
Cumulative net gains since inception on	December 31, 1997	1895.27%



MARKET PERFORMANCE

Global markets total gross return (incl. reinvested dividends) from December 31, 2024 - April 30, 2025

Asset Class	Major Indicators	April 2025	Year to Date
Global Equities	USA (S&P 500 total return)	-0.68%	-4.93%
	Europe (DJ Stoxx 600 total return)	-0.50%	5.41%
	Japan (Nikkei 225 total return)	1.20%	-8.81%
	MSCI World Equity (total return)	0.98%	-0.25%
Global Bonds	Citi World Government Bond Index USD	3.34%	5.99%
Commodities	Goldman Sachs Commodity Spot Index	-8.79%	-5.73%
Currency(USD)	FINEX USD Index ³	-4.55%	-8.31%

¹ Value calculated using closing prices on last trading day of the month and currency exchange rates as of 17:00 in New York as quoted by Bloomberg.

² Volatility is a measure of the average downside fluctuation (standard deviation) in the value of the fund

 $^{^{\}rm 3}$ Falling USD value increases the value of the fund.

The GLI Fund, LLC

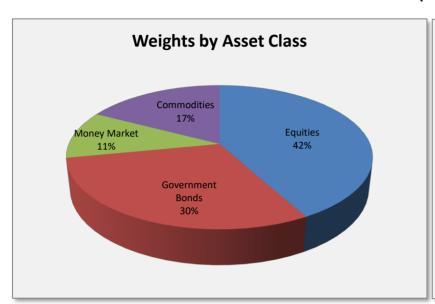
Bloomberg: GLIFUNB KY / ISIN: KYG3958G1040

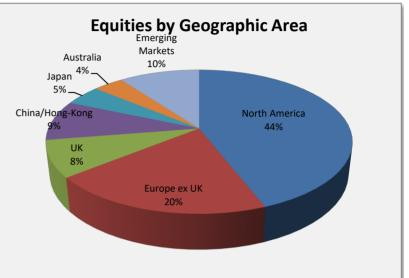
Monthly Performance Summary for Investors

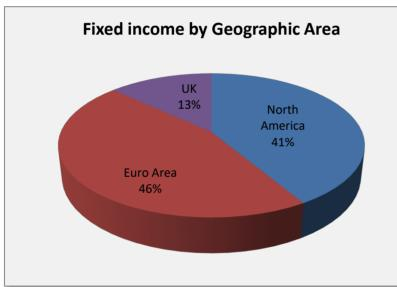
April 2025

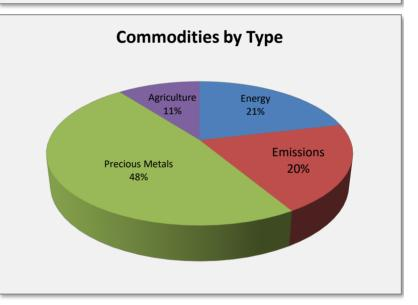


LATEST ESTIMATE OF MARKET EXPOSURE (% of total portfolio)









BREAKDOWN OF RETURNS

Returns from December 31, 2024 - April 30, 2025

Equities	Bonds	Money Markets	Commodities	Currencies	Interest	Mgmt and Acctg Fees	TOTAL
0.83%	-0.91%	3.28%	0.20%	4.65%	0.26%	-0.74%	7.58%

⁴ Market Exposure is the contribution of an asset to the total risk of the portfolio. N.B., this is not the same as the percentage of the portfolio invested in that asset.